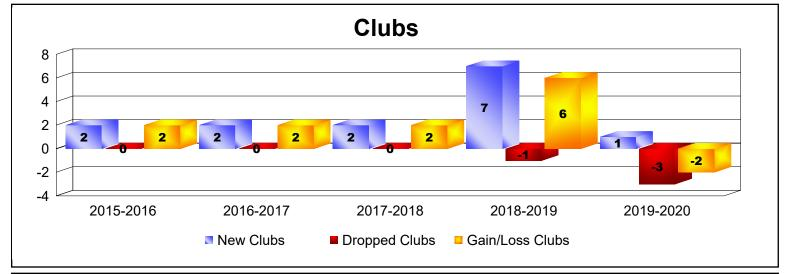
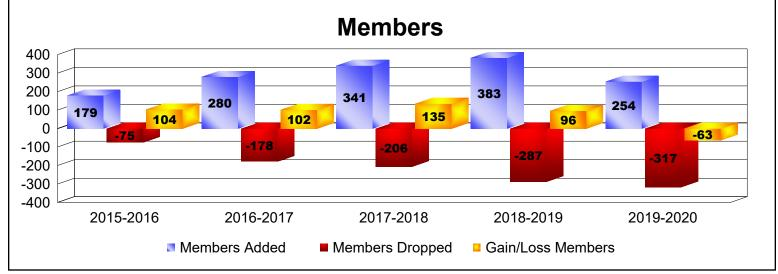
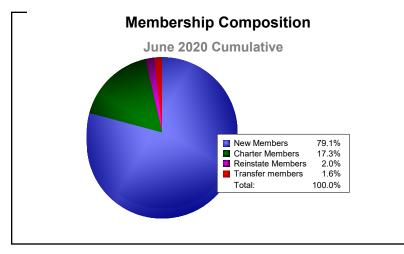
District M 2

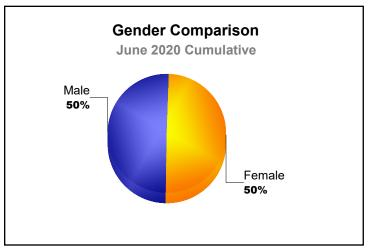
As of June 2020 Cumulative

Year	New Clubs	Dropped Clubs	Gain/ Loss Clubs	New Members	Charter Members	Reinstate Members	Transfer Members	Total Member Added	Total Members Dropped	Gain/ Loss Members
2015-2016	2	0	2	127	51	1	0	179	-75	104
2016-2017	2	0	2	210	68	2	0	280	-178	102
2017-2018	2	0	2	266	67	7	1	341	-206	135
2018-2019	7	-1	6	152	203	22	6	383	-287	96
2019-2020	1	-3	-2	201	44	5	4	254	-317	-63
Average	3	-1	2	191	87	7	2	287	-213	75









MBR0065 Page 1 of 1 7/7/2020 3:47:02AM